A E R A LOCATION GUIDE

STREET & PARKING LEVEL ACCESS



STREET LEVEL ACCESS

STREET LEVEL ACCESS — 8 SPADINA

For access from the parking garage, proceed to page 5.

STEP 1:

Enter through the revolving glass doors off Spadina Avenue.

STEP 2:

Proceed down the hallway towards the elevators.



STEP 3:

Take the elevators up to Aera.



PARKING LEVEL ACCESS

PARKING LEVEL ACCESS

For information on paid parking rates and electric vehicle charging, visit <u>The Well</u> <u>website</u>. **Please note:** Aera does not validate parking.

STEP 1:

There are two entrances into the underground parking garage.

One is located on Front Street W (left), the other is on Wellington Street (right).





Front Street W

Wellington Street

STEP 2:

Parking level 3 (P3) and parking level 5 (P5) are the **only parking levels with** elevator access to Aera.

Park in section P3 A or P3 F. If P3 is full, park in section P5 A or P5 F.

If you parked on **P3**, proceed to **Step 3**. If you parked on **P5**, see the **information directly below**.






P3 A

P3 F



If you parked on P5, take the "East Lane Elevators" to 8 Spadina by pressing P3.




Once you exit the elevators at P3 you will find yourself in front of these double doors. Walk through. Continue to Step 3.



STEP 3:

Follow the "8 Spadina" sign towards the elevators. You will find a lit-up Aera sign guiding you in the right direction.





STEP 4:


Continue down the hallway and through the white doors to reach the elevators. Take the elevator up to the ground floor (*G).





STEP 5:

You will exit the elevators into De Mello Coffee at The Well. Turn right and head towards the second set of elevators.





STEP 6:

Take the elevators up to Aera.

